





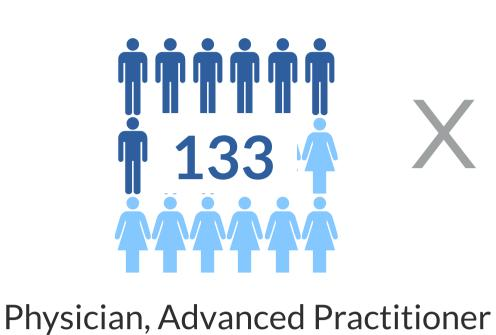


Integrating the Patient/Family Perspective into Treatment Planning Across the Continuum of Care of Pediatric Neuroblastoma

Interim Outcomes Update Live-Virtual Patient and HCP Education activities launched 9/17/21; 10/21/21



HCP Learners



Learners, and Nurses

(NPs/PAs/RNs)

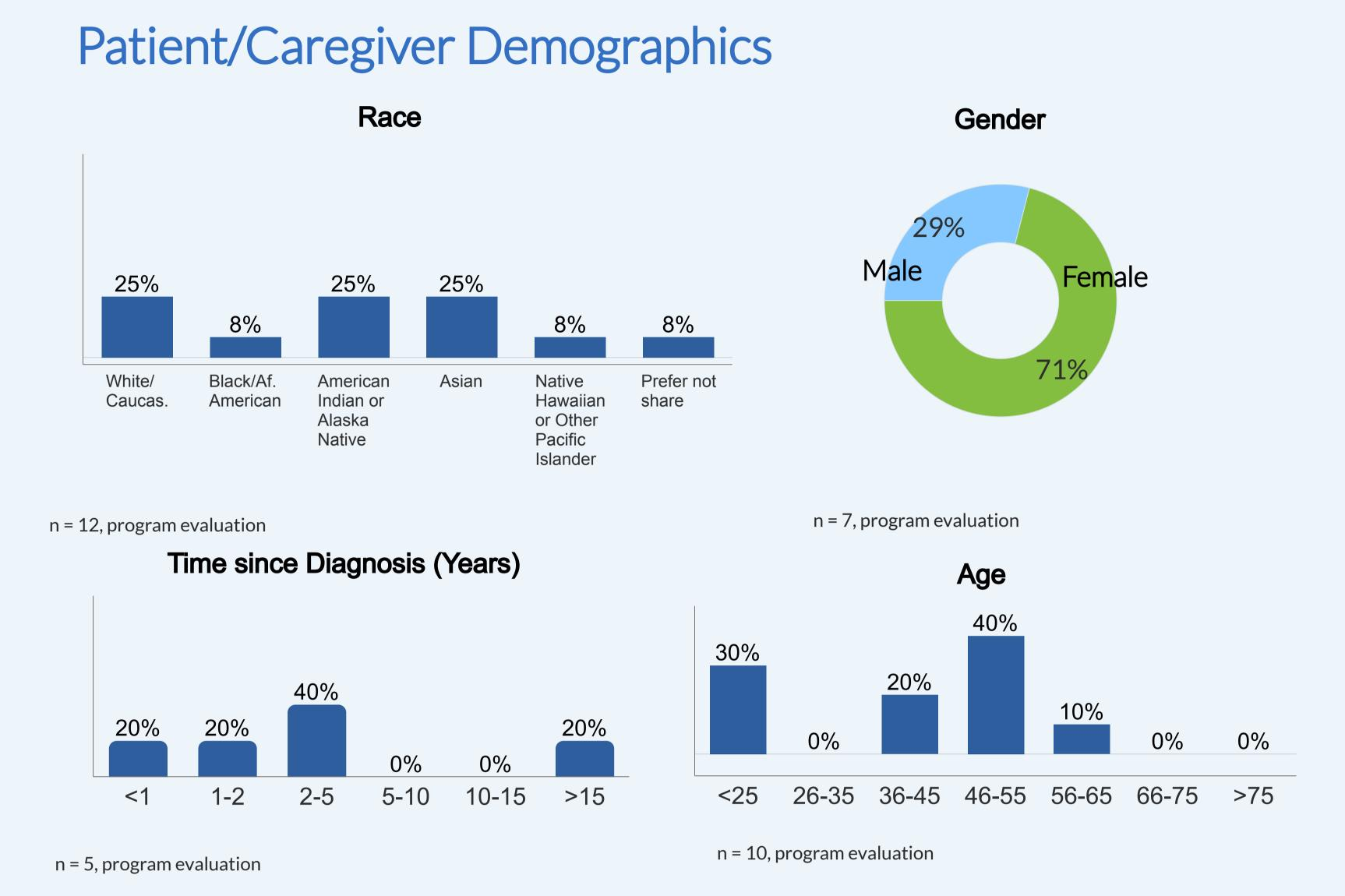


Average # of pediatric neuroblastoma patients visits per week *HCP Target Audience: Pediatric oncology nurses, pediatric oncologists, social workers, and other members of the team

5.3

Which translates to 705 patients impacted per week

caring for children with pediatric neuroblastoma.



HCP Key Statistics

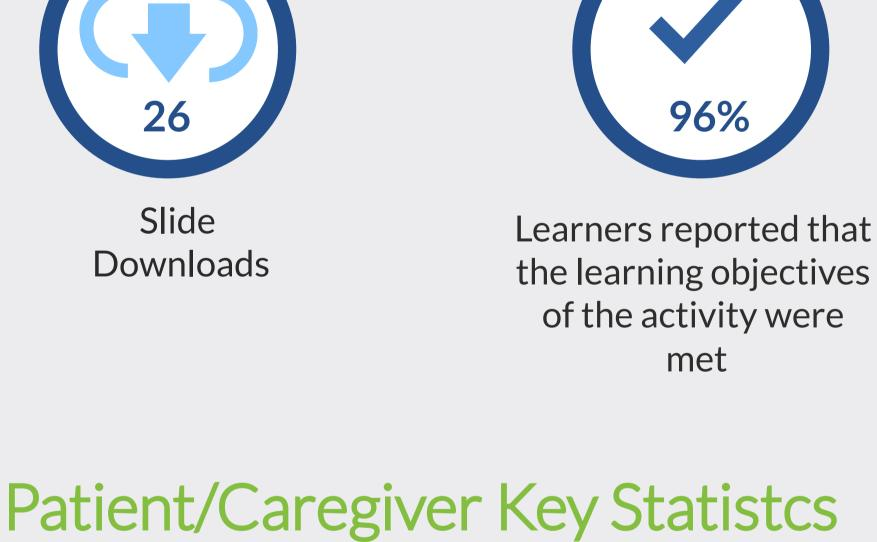


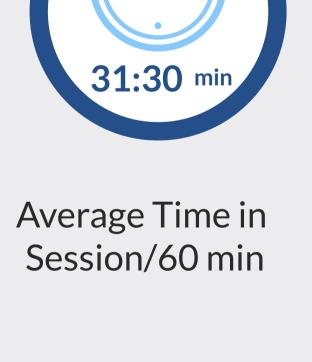




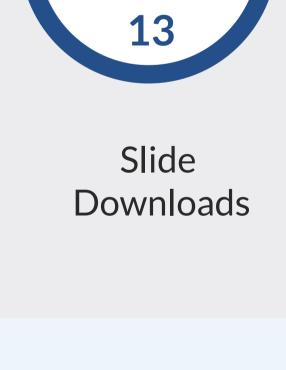




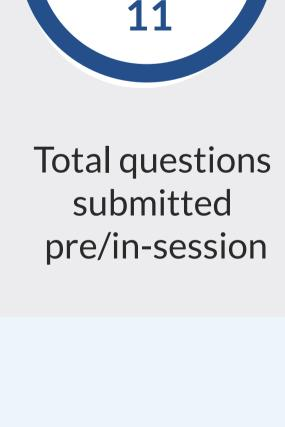








73%



Reported a positive

impact on patient

50%

45%

Reported a 83% positive impact

48%

pre: n=124; post: n=82; follow up: n=11



34% 25% Pre Post Pre Post 2 mos. Post 2 mos. Pre mos. 4 statistically significant improvements; p<.05 comparison of pre to post and pre to 2 mos follow up results

HCP Future Directions for Education

treatments for pediatric neuroblastoma

55%

Outcomes results and participant questions suggest the value of future education regarding:

- Understanding of the MoA of approved treatments for pediatric neuroblastoma
 - Knowledge of investigative drugs for pediatric neuroblastoma Understanding of the administrative procedural differences between approved

This activity is supported by an educational grant from Y-mAbs Therapeutics, Inc.